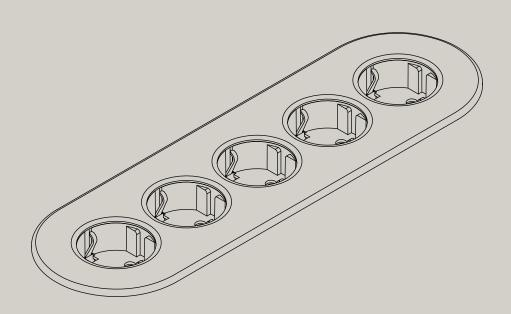
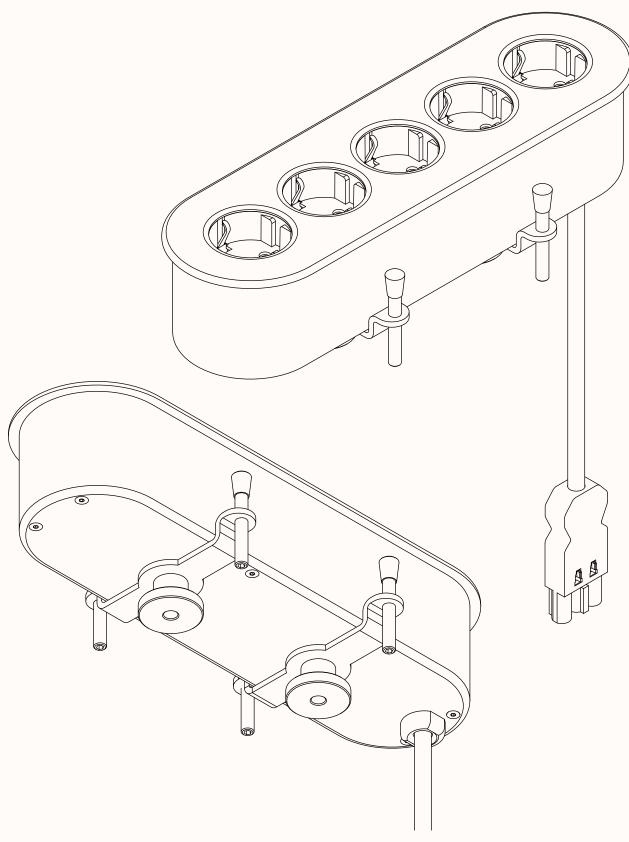
NOMAD STRIP 05



Product overview

See user manual for assembly instructions



Product dimensions

See user manual for assembly instructions

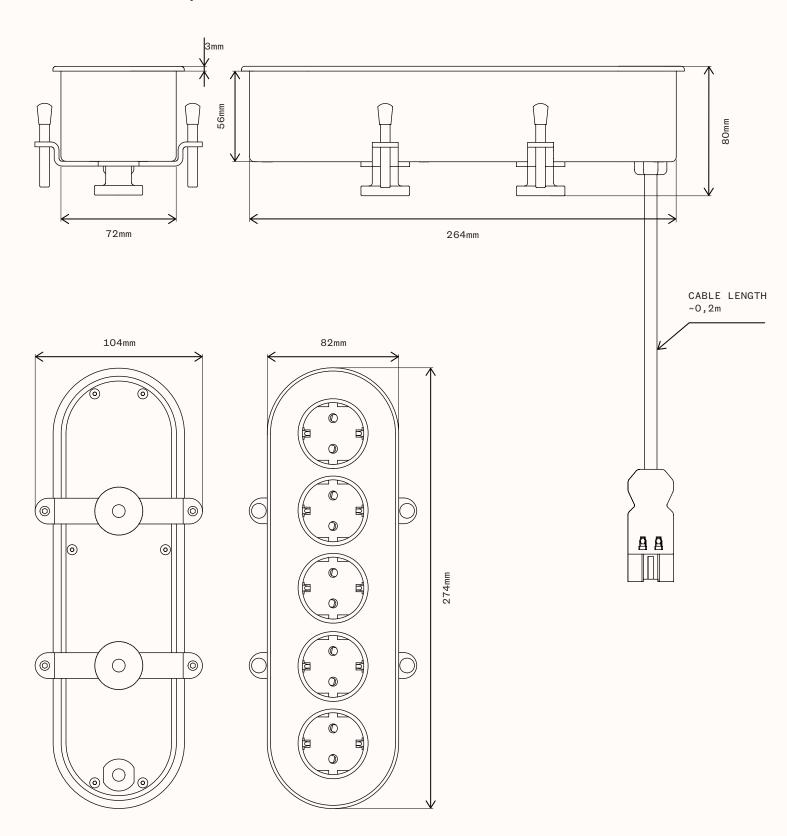
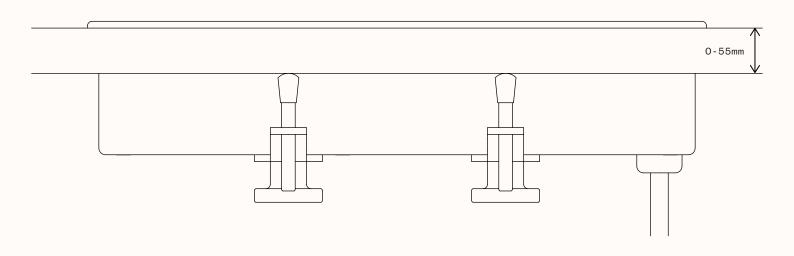
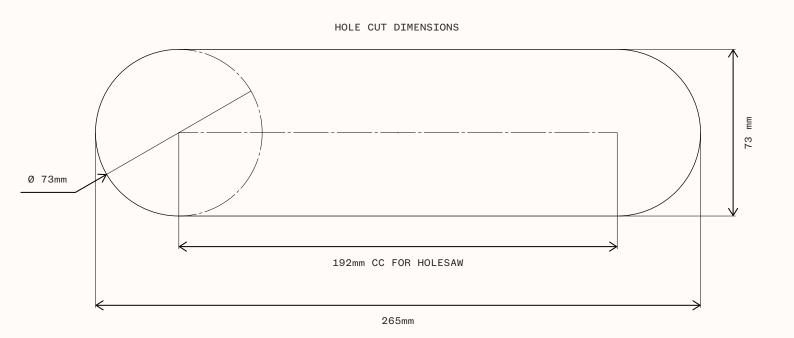


Table dimensions

See user manual for assembly instructions





Colours



SIGNAL BLACK RAL 9004 DEEP MATTE, FINE STRUCTURE



WHITE ALUMINIUM GREY RAL 9006 DEEP MATTE, FINE STRUCTURE



STONE CYPRESS GREEN RAL 160 50 15 DEEP MATTE, FINE STRUCTURE



BLACK RED RAL 3007 DEEP MATTE, FINE STRUCTURE

NOMAD STRIP 05

5 SOCKET TYPE F, GST18i3

ART.NO

9808055109 SIGNAL BLACK RAL 9004 9808055102 WHITE ALUMINIUM GREY RAL 9006 9808055105 STONE CYPRESS GREEN RAL 160 50 15 9808055106 BLACK RED RAL 3007

Technical data

INTERFACE	5 POWER SOCKETS TYPE F
RATED VOLTAGE	250V
RATED CURRENT	16A
OUTPUT W MAX	3500W
CABLE AND CONNECTOR	3x1,5mm², ~0,2m, GST-18i3 PLUG
MATERIAL OUTER CASING	RECYCLED ALUMINIUM
MATERIAL BOTTOM PLATE AND ENCLOSED ITEMS	STEEL
MATERIAL INNER COMPONENTS	PP AND PA6.6
FINISH	POWDER COATED
PROTECTION CLASS	IP20
MAX TABLE THICKNESS	55mm
CERTIFICATIONS	CE, RoHS COMPLIANT
••••••	•••••
WARRANTY PERIOD	3 YEARS

Read before installation and usage



Do not cover

Electrical products may only be daisy-chained if integrated into a fixed installation. Normal power sockets may not be used for the connection to further socket rails.



Incorrect installation may endanger:

- Safety of the installer
- Safety of the end-user and safety of the property. Incorrect installation may result in personal liability for damage of property or injury to persons.



Electronic equipment is recyclable and should not be disposed of with household waste, if the device has reached the end of its life, dispose of at the recycling points in accordance with local regulations. Disposal with household waste is prohibited



The device may only be used in a dry indoor environment.

For safe installation please ensure the following:

- The 5 safety rules to apply: Disconnect mains; Prevent reconnection; Test for absence of harmful voltages; Ground and short circuits; Cover or close off nearby live parts;
- Choose proper tools, measuring devices and personal protective equipment
- Analyse measured results
- Selection of electrical installation material to ensure switchoff conditions
- IP protection ratings
- Fitting of electrical installation material;
- Type of the feeding system (TN system, IT system, TT system...) and the resulting switching conditions (classic zeroing, protective earthing, necessary additional measures, etc.).



RoHS Compliant